

EASEL ASSEMBLY INSTRUCTIONS



Begin with easel adhesive strips face up.



Fold horizontal brace along score and snap into place.




Align bottom of the easel to the bottom of object. Press firmly to apply.



Fold easel wings back along the vertical scores.



Peel adhesive strips from easel.



Easel assembly complete.

